

Actuator

18-

237.035











18-237.035 Actuator

PRC		

Product Status: Phase-out

FRONT

Front dimension: Ø 9 mm

Front form: Round

Front bezel colour: Black

Front bezel material: Plastic

MOUNTING

Design: Raised

Mounting type: Panel mounting

OPERATING-/INDICATION PART

Lens illumination: Illuminated

ELECTRICAL CHARACTERISTICS

Switching voltage and switching current:

100 mA at 42 VAC/VDC

Contacts: 1 NO

Switching rating: $42 \lor @ 0,1 A$

Electrical lifetime: ≥500 000 cycles of operation at 30 VDC, 100 mA, according to IEC 61058-1

Electric strength: 500 VAC, 50 Hz, 1 minute, as per IEC 60512-2-11 between all terminals and earth

MECHANICAL CHARACTERISTICS

Terminal:	Soldering terminal	
Contact material:	Gold	
Switching action:	Maintained	
Switching system:	Snap-action switching element	
Switching system:	The snap-action switching system was designed for switching low powers in electronic circuits. Single-break snap-action contact.	
Mechanical lifetime:	1 Mil. cycles of operation	
Operating force:	1.4 N	
Operating Travel:	ca. 2.2 mm ± 0.2 mm	
Tightening torque:	Fixing nut max. 0.2 Nm	
Wire cross section:	Max. wire cross-section 2 wires with 0.5 mm Max. wire cross-section of stranded cable 1 x 0.75 mm² Wire cross-section of terminal 1,6 x 0,4 mm²	
Weight:	0.002 kg	
AMBIENT CONDITION		
IP front protection:	IP40, according to IEC 60529	
Operating temperature:	– 25 °C + 65 °C	
Storage temperature:	– 40 °C + 80 °C	
Shock resistance:	50 g for 11 ms, as per DIN / EN 60068-2-27 (Single impacts, semi-sinusoidal)	
Vibration resistance:	10 g at 10 Hz2000 Hz, amplitude 0.75 mm (Sinusoidal), according to DIN EN 60512-4-4	
CERTIFICATE		
Conformities:	2011 / 65 / EC (RoHS), 2014 / 35 / EU (LVD) for version 230 VAC	
REACH:	REACH compliant	
RoHS:	RoHS compliant	
OTHER		

Actuator, \varnothing 9 mm, Illuminated, Round, Black, Plastic, 1 NO, Maintained, Soldering terminal, IP40, according to IEC 60529 **Short Description:**

Internal size: Ø 7,5 mm

Black Housing colour:

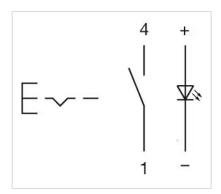
Housing material:

Plastic

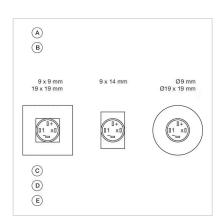
Product attributes:

+/- terminals are not connected

Wiring diagrams:



Component layouts:



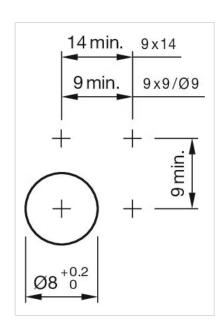
A = Terminals (rear side)

B = Illuminated pushbutton

C = x = Contact No.

D = 2 = Normally open E = 4 = Normally close

Mounting cut-outs:



Dimension drawings:

